# **SALICE** WIND Lift System

Sales Bulletin Jan 2018

# **Optional Top Mount Bracket Set**





Bracket to be attached to the top of the cabinet for use with:

- Angled cabinets
- Wide or heavier doors
- 5 piece doors

Note: When using the top mount bracket, the overlay is reduced by 3mm. Refer to the overlay chart below.

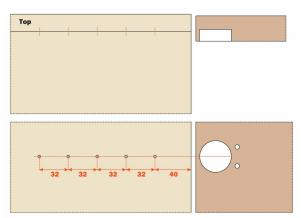
#### Each set contains:

2 Top Mount Brackets and 2 Top Mount Covers CodeList/SetWIND-TM\$ 21.38

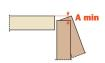


WIND-TM

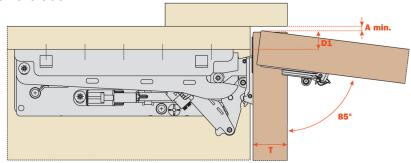
## **Drilling Pattern**



### Space needed to open the door







	T=	16	17	18	19	20	21	22	23	24	25	26	27	28
K=3	A = min	0	0.1	0.1	0.2	0.2	0.3	0.5	0.6	0.7	0.9	1.1	1.8	2.7
K=4	A = min	0	0.1	0.1	0.2	0.2	0.3	0.4	0.6	0.7	0.9	1.1	1.3	2.1
K=5	A = min	0	0.1	0.1	0.2	0.2	0.3	0.4	0.6	0.7	0.9	1.1	1.3	1.5
K=6	A = min	0	0.1	0.1	0.2	0.2	0.3	0.4	0.6	0.7	0.9	1.0	1.2	1.5
K=7	A = min	0	0.1	0.1	0.2	0.2	0.3	0.4	0.6	0.7	0.8	1.0	1.2	1.4